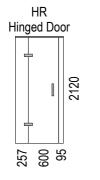


Screen Options:



All 3 Wall Screens are reversible

For more product information go to:

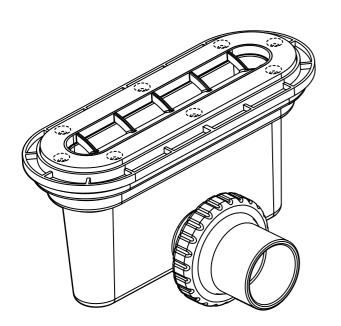
www.atlantis.co.nz/shop/linea-quattro/madrid-1000x1000/

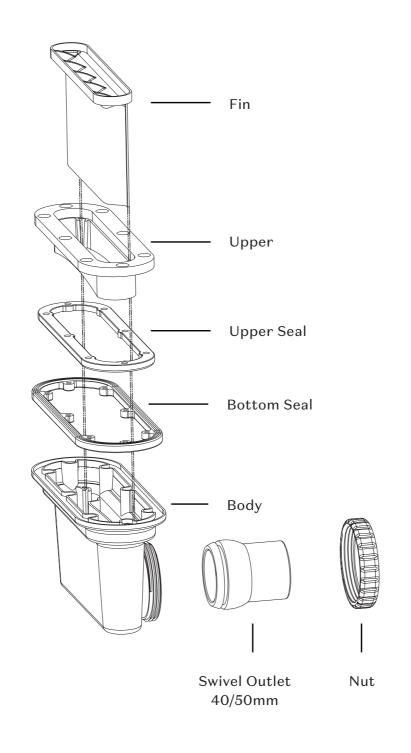
For installation instructions go to:

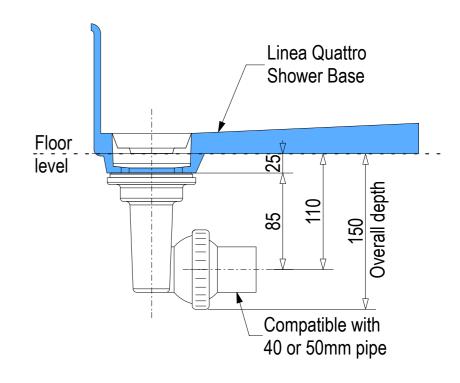
www.atlantis.co.nz/trade/installation/

AQUAPLANE WASTE FITTING

- EasyClean Waste with in-built trap
- 50L/min ultra flow rate
- Removable fin for easy cleaning
- 40/50mm outlet with swivel fitting
- Components bolt together for guaranteed watertightness







Ensure a minimum recess size of 150mm wide x 600mm long x 150mm deep for the channel drain and waste outlet



